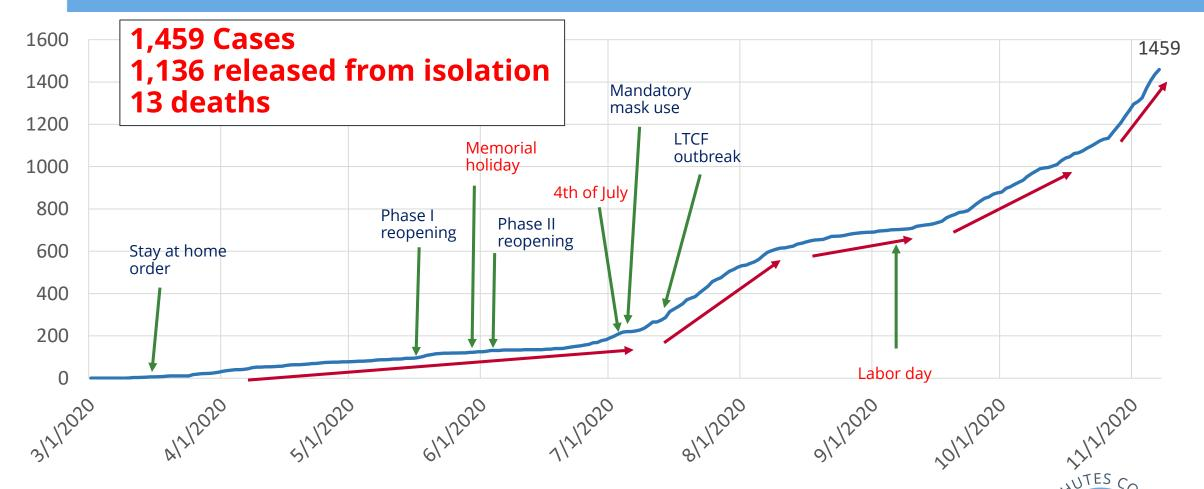
Health Services

Covid19 Risk and Mitigation Approaches

George A. Conway, MD, MPH

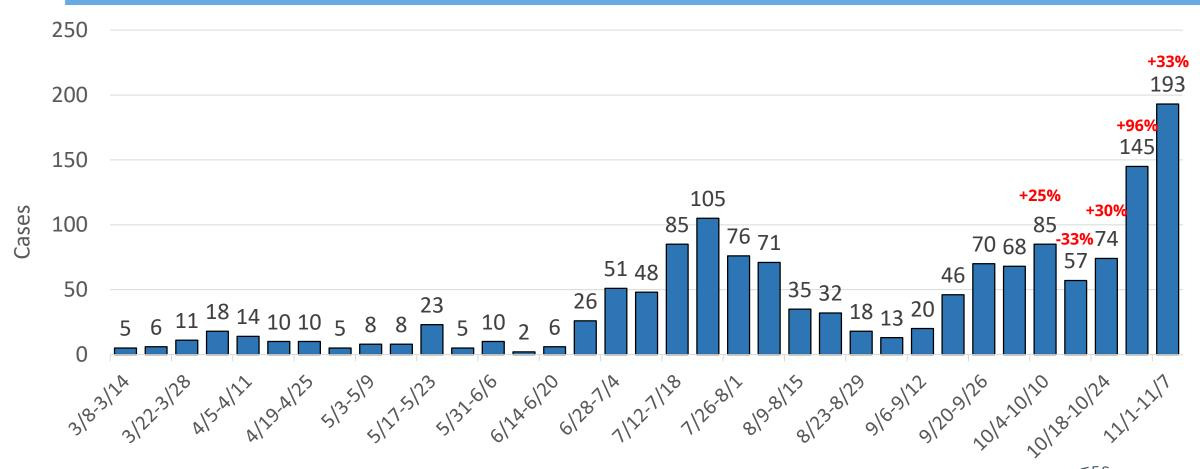


Deschutes County Cases (Cumulative)



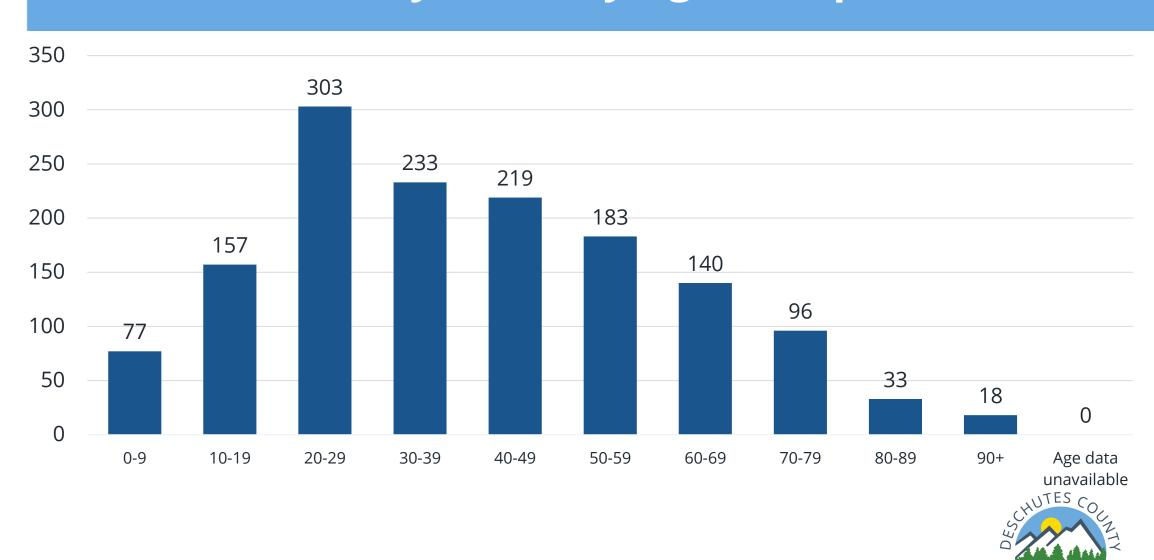
Data are shown based on the date a case first became identified as a case.

Deschutes County Cases by Week

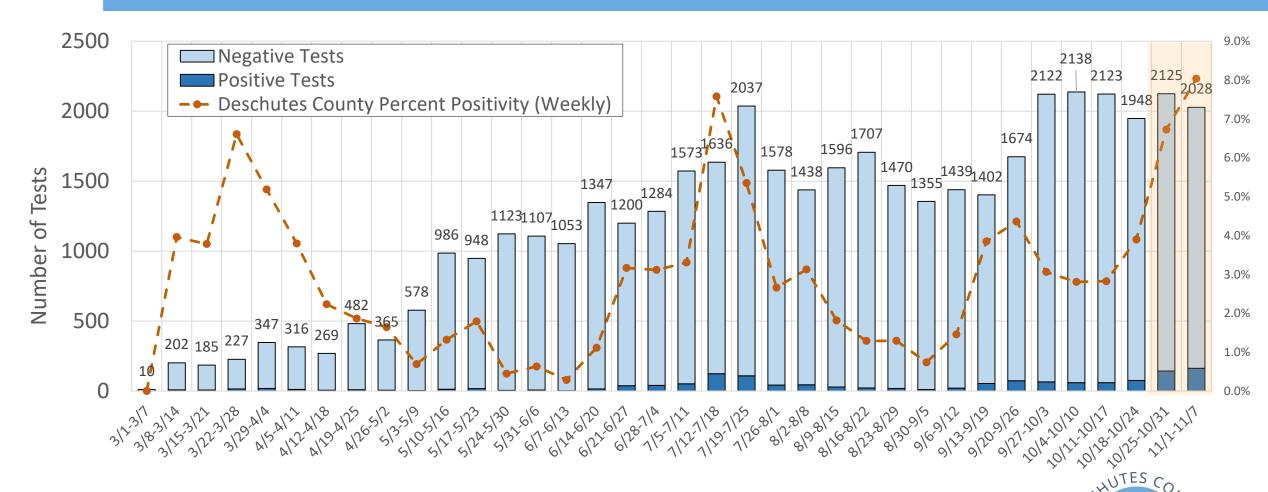




Deschutes County Cases by Age Group

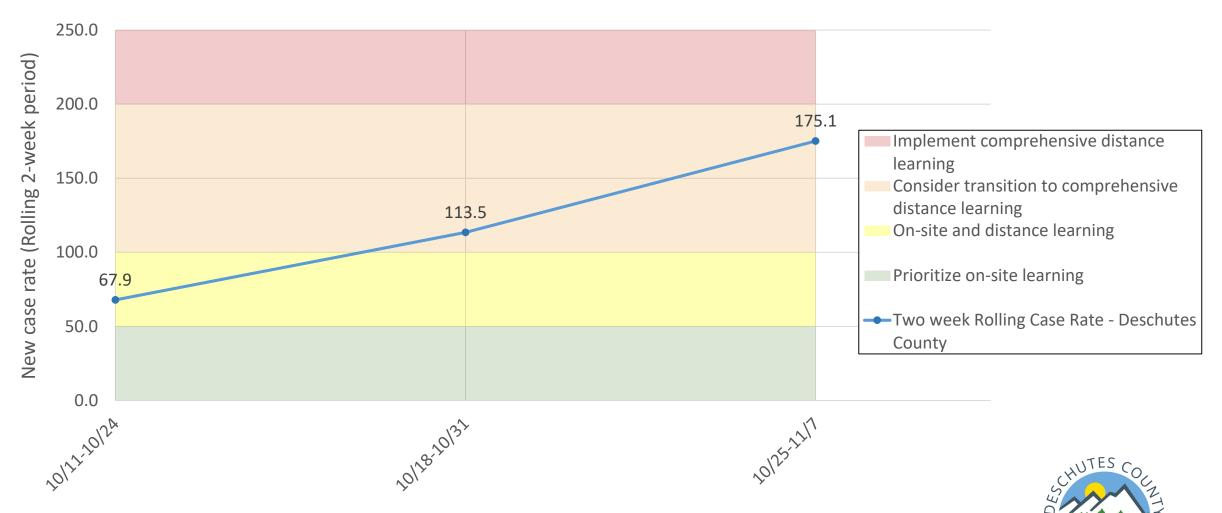


Deschutes County Testing by Week



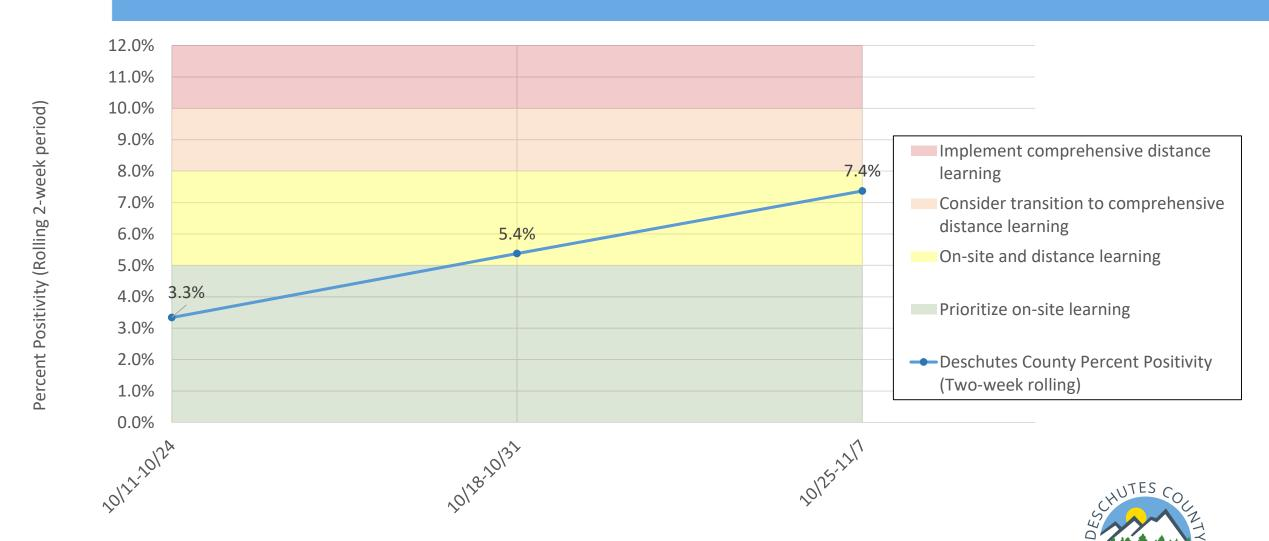
Tests are shown by week of test collection. Data for the most recent few weeks is not yet complete due to testing turnaround time.

School Metrics: Two-week Case Rates per 100,000 population



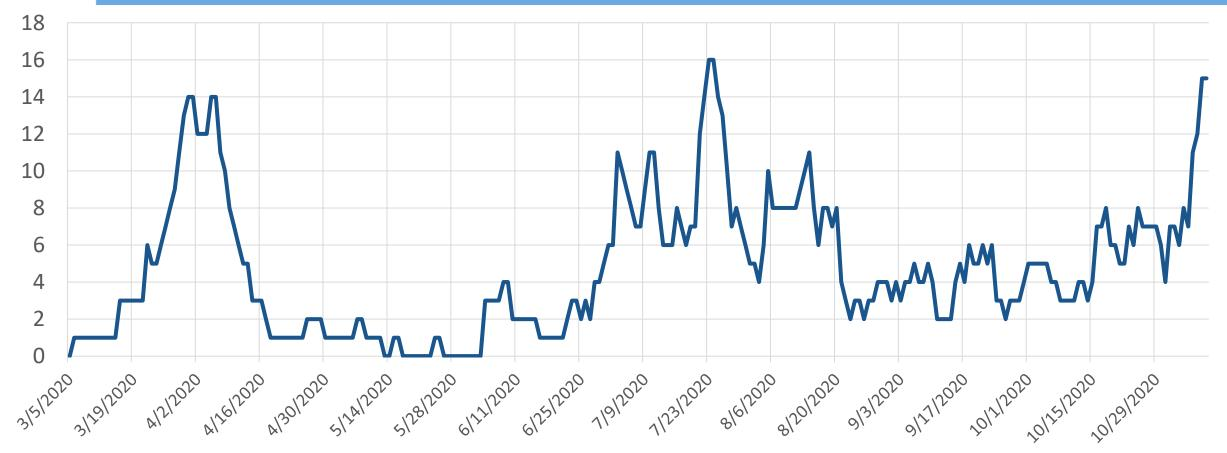
Data are provisional and subject to change.

School Metrics: Two-week Percent Positivity



Data are provisional and subject to change.

Daily Count of COVID-19 Patients Hospitalized (St. Charles Health System Data)





The following analysis focuses on our "new" outbreaks opened since 10/1/20.

- Deschutes has had 36 new outbreaks opened since 10/1/20, 25 of those in Bend.
- The 36 have 183 associated cases, 30% of all cases 10/1-11/8 (n=606 cases).
- These are not all of our outbreak-associated cases from that time frame, just those cases associated with the 36 new outbreaks opened since 10/1/20.

- It is very important to understand the limitations on these data:

- Our Communicable Disease team is currently conducting case investigation and contact tracing at an heroic scale, > 200 cases 11/4-10, monitoring 279 close contacts. Staffing is very strained to keep up.
- This precludes lengthy interviews beyond the scope of OPERA (OHA Database)
- Despite many discussions, OHA has not yet added bars and restaurants to the investigative guidelines nor to the investigation/tracing questionnaire
- This means that cases so classified are typically only incidental to workplace outbreaks or other outbreak investigations
- OHA may implement a bar/ restaurant/ club questionnaire module in the next week or two, so we may have more information going forward soon
- Thus, absence of evidence in some categories may not = evidence of absence

<u>Deschutes County COVID-19 outbreaks opened since 10/1/20:</u>

N= 36 total new outbreaks opened since 10/1/20 N=183 total cases associated with these new outbreaks. This represents 30% of all new cases (n=606) between 10/1/20 and 11/9/20.

Location of outbreaks:

- 25 in Bend (135 total cases)
- 6 in Redmond (19 cases)
- 2 elsewhere in the county (7 cases)
- 3 involving Deschutes county residents in settings outside of Deschutes County (22 cases)

Setting of outbreaks in Bend (n=25 outbreaks):

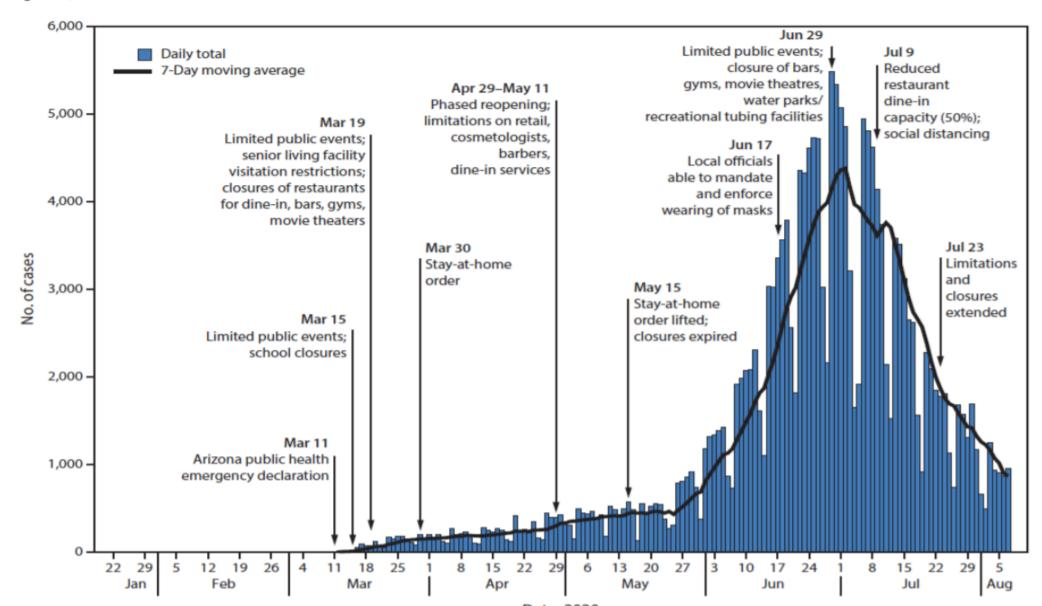
- Long term care facility or other congregate living setting: 6 outbreaks
 (33 total cases)
- Gyms, exercise facilities, and recreational facilities: 3 outbreaks (31 total cases)
- Daycare center or school: 5 outbreaks (27 total cases). These include 2 large, private school outbreaks, with 14 and 6 cases respectively.
- Private parties or gatherings: 1 outbreak (5 total cases)
- Other businesses:
 - Restaurants or bars: 3 outbreaks (5 total cases)
 - Healthcare facilities: 2 outbreaks (7 total cases)
 - "Other" workplaces with operations that are primarily public-facing (e.g., retail, hospitality): 2 outbreaks (8 total cases)
 - "Other" workplaces with operations that are not primarily publicfacing (e.g., construction, manufacturing, other): 3 outbreaks (19 total cases)

Bend outbreaks are broken down by sector.

- Outbreaks (cases with shared exposure with other case) and cases continue to occur in long-term care & congregate housing
- Most concerning may be how many cases are associated with gyms, exercise, and recreational facilities.
- Daycare operations and schools are also major settings for outbreaks and cases.
- Construction employees are in outbreaks and among sporadic (i.e., no known exposure to another case or outbreak) cases, but some appear to be acquiring Covid19 in social gatherings.
- With colder weather, these operations may move to the interiors of incomplete structures, often sealed with plastic sheeting and heated by forced air space heaters. Attention to air exchange ventilation, masks, and distancing will be important.

Morbidity and Mortality Weekly Report: Trends in COVID-19 Incidence After Implementation of Mitigation Measures — Arizona, January 22–August 7, 2020

FIGURE. Selected community mitigation measures* and COVID-19 case counts[†] and 7-day moving averages[§] — Arizona, January 22–August 7, 2020



Arizona's prevention and control measures over the summer months helped slow the spread of COVID-19

151% 1

in cases after stay-at-home order lifted Number of cases stabilized then decreased after multiple statewide and local prevention measures implemented



75% +

in cases following sustained prevention efforts across the state

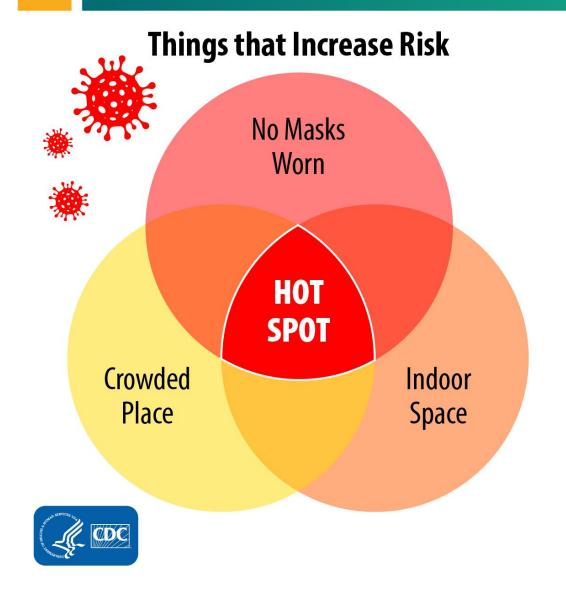
The difference between droplet and airborne transmission **Droplet transmission** Airborne transmission Coughs and sneezes Tiny particles, possibly produced can spread droplets of saliva by talking, are suspended in the air for longer and travel further and mucus Less than 5 microns **Droplets Human hair:** 60 - 120More than microns wide 5 microns

Source: WHO



BBC

Tips for Reducing Risk of Getting COVID-19



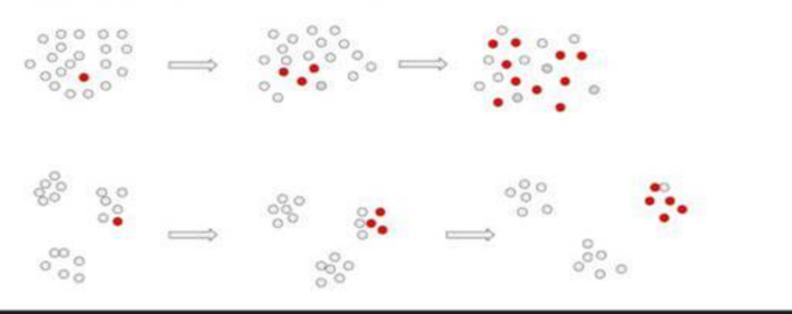




School reopening approaches

- DOE & OHA revised reopening metrics
- Biweekly SARS-CoV-2 Antigen testing for teachers and staff?
- Ventilation assessment and improvements
- Rigorous attention to cohorting:

Age-appropriate cohorting



Home

COVID-19 Reopening Strategies

COVID-19 FAQs

Relevant Research





HEALTHY CLASSROOMS

Following safe practices in classrooms.

- Wear masks
- Wash hands frequently
- Maximize physical distancing to protect individuals
- Maximize group distancing to slow transmission chains
- Disinfect objects between users



HEALTHY BUILDINGS

Breathing clean air in the school building.

- Increase outdoor air ventilation
- Filter indoor air
- Supplement with portable air cleaners
- Verify ventilation and filtration performance
- Consider advanced air quality techniques

- Use plexiglass as physical barrier
- Install no-contact infrastructure
- Keep surfaces clean
- Focus on bathroom hygiene



HEALTHY POLICIES

Building a culture of health, safety, and shared responsibility.

- Establish and reinforce a culture of health, safety, and shared responsibility
- Form a COVID-19 response team and plan
- Prioritize staying home when sick
- Promote viral testing and antibody testing

- Establish plans for when there is a case
- Support remote learning options
- De-densify school buildings
- Protect high-risk students and staff



HEALTHY SCHEDULES

Moving between rooms and locations safely.

- Manage transition times and locations
- · Make lunchtime safer

- · Rethink transportation
- Modify attendance



5 Step Guide to Measuring Ventilation Rates in Classrooms

- Measure the Classroom Dimensions
- 2. Perform Preliminary Audio and Visual Checks
- Measure or Estimate Outdoor Air Ventilation Rate (using one of four methods)
- 4. Compare Results to Targets
- 5. If Needed, Consider Supplemental Air cleaning Strategies to Meet Targets



Harvard-CU Boulder Portable Air Cleaner Calculator for Schools.v1.2 🔯 🧥 🙆

File Edit View Insert Format Data Tools Add-ons Help





ш	A B	С	D	E	F	G	Н	T I	J	K	L	М	N	0	Р
SIN	MPLE TOOL FOR SCHOOLS FOR SELECTING PORTABLE AIR CLE	EANER FOR ROOMS (in	put fields are bright yellow)												
STI	EP 1 HOW BIG IS THE ROOM?														
	Select units of preference	feet													
	How big is your room?		500 Input your room size her	e in square feet											
	How tall are your ceilings?		8 Input your room size her	e in feet											
STI	EP 2 WHAT IS THE 'CLEAN AIR DELIVERY RATE' OF THE AIR PU	JRIFER? (you get this fr	om the manufacturer)												
	What is the clean air delivery rate of the air cleaner?		300 Find the CADR from the	manufacturar in ur	site of outlin foot per minute. o	r ofm: if thou roport	multiple pu	umbara waa tha	one for 'dust'						
	what is the clean all delivery rate of the all cleaner?		700 Find the CADIN from the	manulacturer in ur	nis of cubic feet per minute, o	r cim, ii they report	mulupie nu	mbers, use me	one for dust						
STI	EP.3 HOW MUCH OUTDOOR AIR VENTILATION DO YOU HAVE?														
	How is the ventilation in my school?	Low ventilation	Good ventilation		3 ACH	This is the appro	ximate mir	nimum air excha	nge rate that sc	hools should be	designed f	for, but most do	n't achieve (se	e 'README')	
			Enhanced ventilation		4 ACH	Select this only is	f your scho	ol has made eni	ancements bey	ond code minim	ıms				
			Typical school	1.	.5 ACH	This is an approx	ximate ave	rage air exchang	e rate in many :	schools based on	research	studies			
			Low ventilation		1 ACH	Select this if you	ır school ha	s poor ventilatio	n or you're not	sure (for referen	ce, a typic	al U.S. home is	0.5 ACH)		
ет	EP 4 COMBINING AIR CLEANING AND VENTILATION, IS YOUR R	OOM MEETING THE TA	DCET2												
SIII	COMBINING AIR CLEANING AND VENTILATION, 13 TOUR R	COOM MEETING THE TA	RGET:												
	Air changes from outdoor air ventilation		1	TARGET IS A	T LEAST 5 TOTAL AIR CHAI	NGES PER HOUR									
	Air changes from air cleaner		4.5		Ideal (6 ACH)										
	Total air changes in the room per hour		5.5		Excellent (5-6 ACH)										
					Good (4-5 ACH)										
					Bare minimum (3-4 ACH)										
					Low (<3 ACH)										
	EP 5 WHAT SIZE ROOM WILL WORK FOR THIS PORTABLE AIR C	CLEANER?													
	Cubic feet per minute (cfm) of clean air from cleaner		300 This is from the manufac	turer (see cell 'c10	(יו										
	Cubic feet per minute (cfm) of outdoor air from ventilation		67 This is calculated from a		*										
	Total cfm of air cleaning and ventilation		367												
	-														
		t)	550 This is the recommended												

Recommendations and reminders:

- Our communities must set a high priority on reopening schools, and organizing around how to do that (i.e., bringing COVID19 infection rates down, improving ventilation and cohorting, consider routine testing).
- Focused outreach to teens and young adults re: risk avoidance
- Message and discourage large Holiday gatherings
- Maintaining social distance indoors and out
- Universal mask wearing at all times around others that are not household members:
 - Promote as a social norm, enforcement as necessary
- Energetic outreach and enforcement as indicated for high-risk settings
- Continue to better define what interactions carry the highest risk

Thanks

Questions?

https://www.deschutes.org/health/page/covid-19-novel-coronavirus

george.conway@Deschutes.org

