## Deschutes County Health Services

## **COVID-19 Public Health Update**

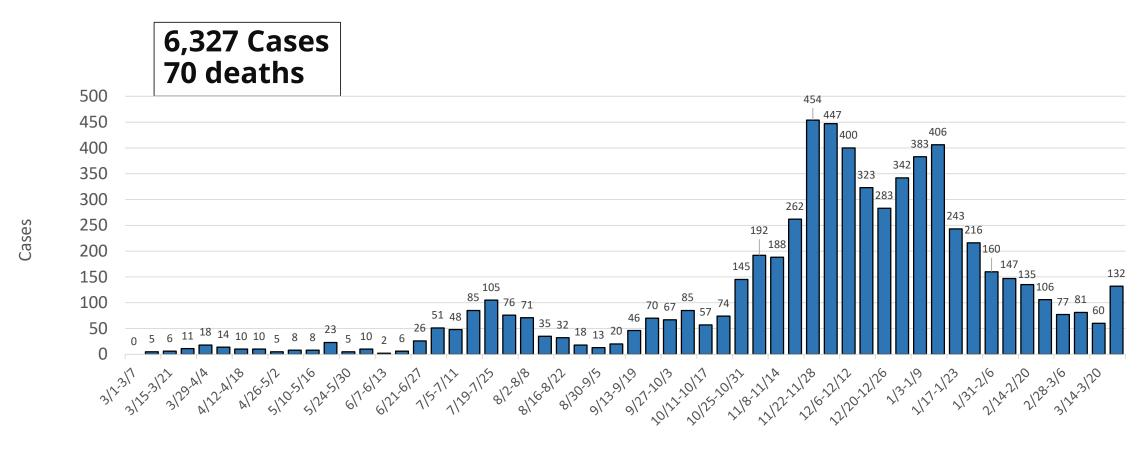
George Conway, MD Health Services Director

Molly Wells Darling Deputy Incident Commander

Nahad Sadr-Azodi Director of Public Health



## **Deschutes County Cases by Week**

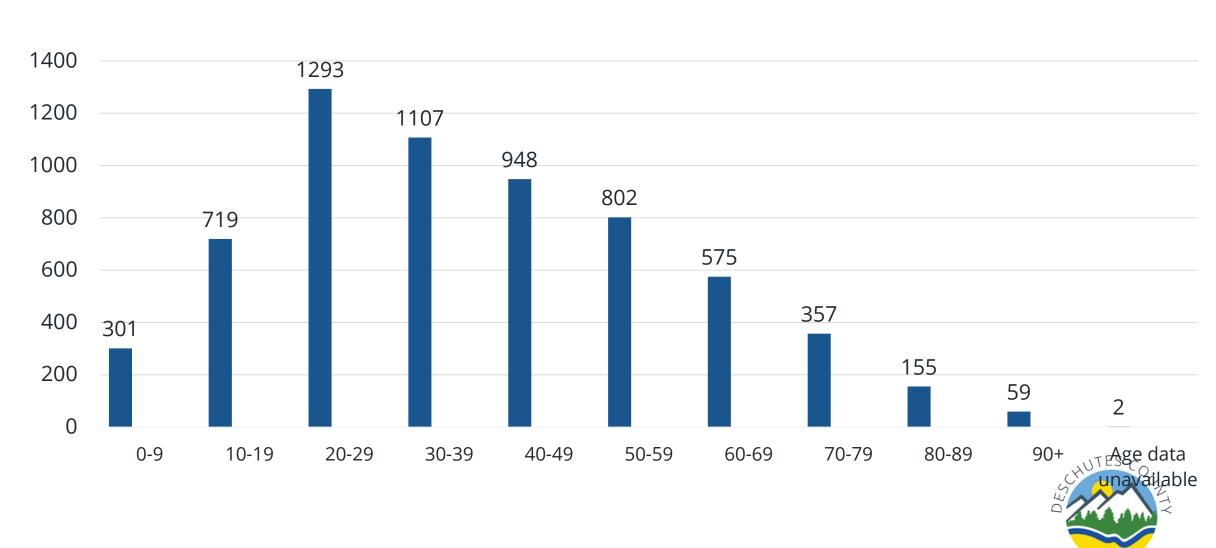


Data for this week is not yet shown. Data are shown based on the <u>date a case first became identified as a case</u>.

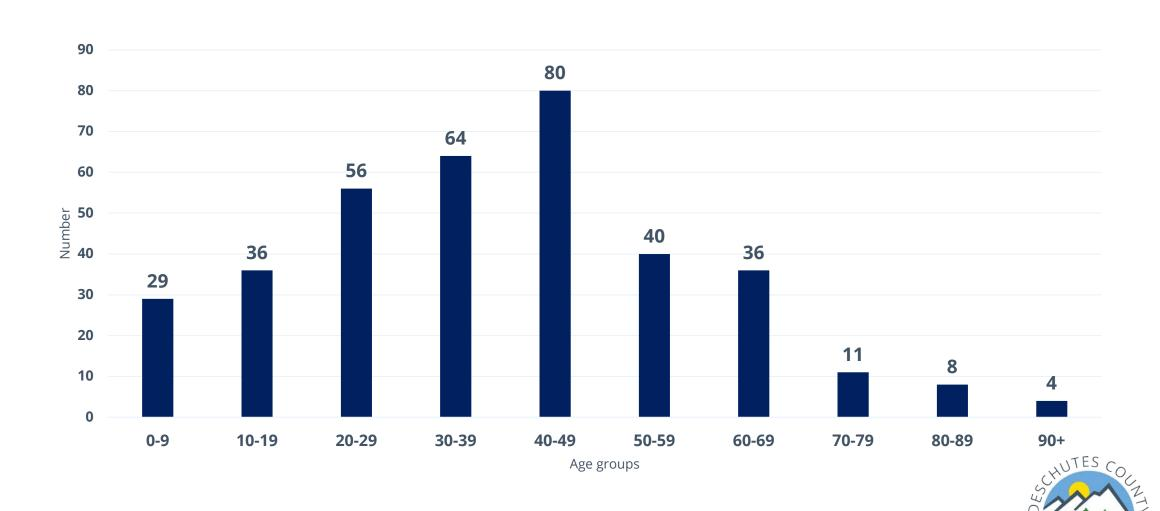
Disclaimer: Data is subject to change



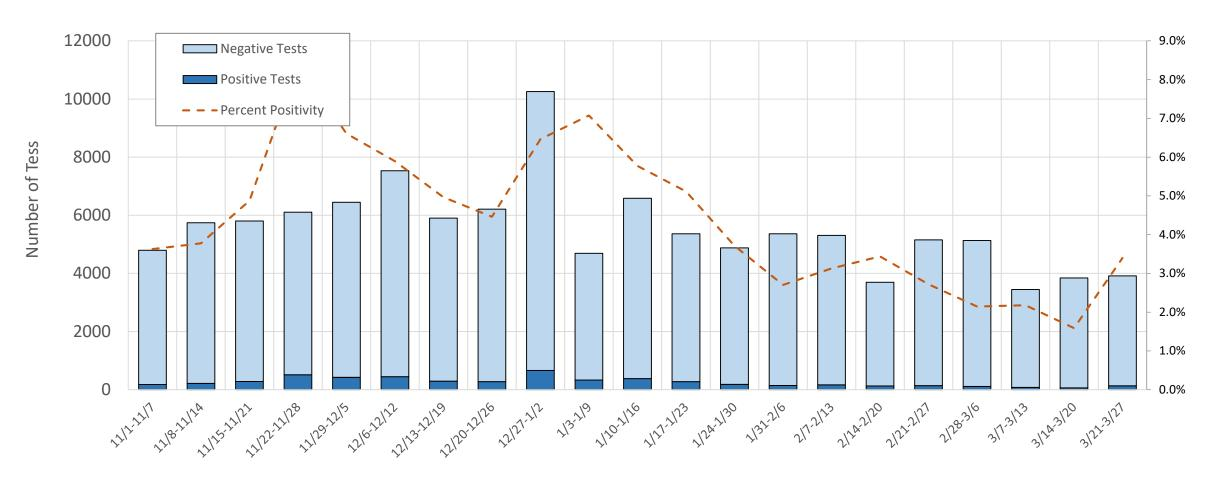
## **Deschutes County Cases by Age Group**



## Age distribution from 1/31/21 to 2/28/21



## **Deschutes County COVID Tests by Week**



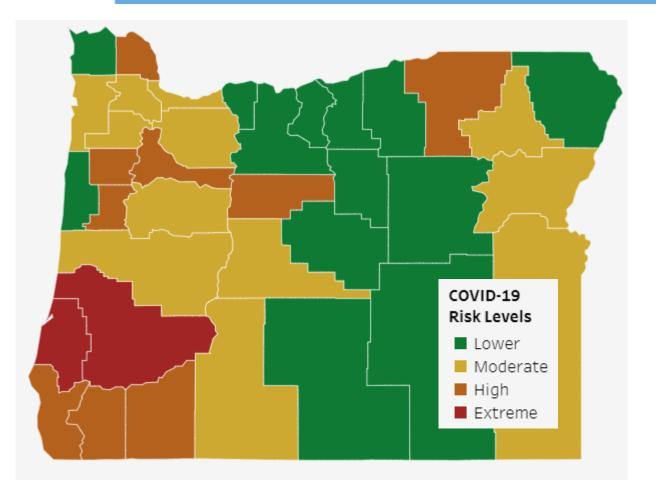


## Daily Count of COVID-19 Patients Currently Hospitalized (St. Charles Health System Data)





### **Risk-based Framework for Counties**



#### Deschutes County Risk Level Data

Dates (2-Week Period)	Risk Level Week Type	Risk Level	Case Count (2-Week Period)	Cases per 100,000 Population (2-week Period)
3/14-3/27	Warning Week	Moderate	192	99.5
3/7-3/20	Movement Week	Moderate	141	73.1
2/28-3/13	Warning Week	Moderate	158	81.9

Deschutes County currently falls in the "moderate risk" category due to moderate spread of COVID-19.





#### COVID-19 vs. Allergies









	COVID-19	Allergies
ever or chills	Ø	8
Cough	Ø	Ø
ody aches	<b>Ø</b>	8
Headaches	Ø	Ø
iredness	Ø	Ø
oss of taste or smell	Ø	8
hortness of breath	8	⊖*
ore throat	$\Theta$	Ø
neezing	8	Ø
chy or watery eyes	8	Ø
Runny or stuffy nose	$\Theta$	Ø

<sup>&</sup>quot;Seasonal allergies do not usually cause shortness of breath, unless a person has a respiratory condition such as asthma that can be triggered by pollen.



cdc.gov/coronavirus

## Pfizer Begins Testing Its Vaccine in Young Children

Other drug makers have begun similar trials of their Covid-19 vaccines. If they work in children younger than 12 as expected, it will be easier for the U.S. to reach herd immunity.

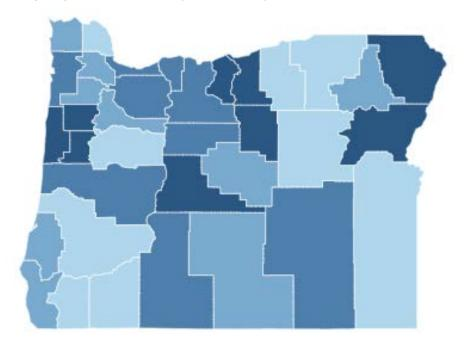




## **COVID-19 Vaccine**

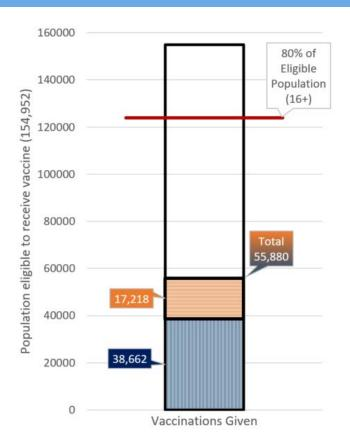
### **COVID-19 Vaccination Data**

Vaccination Rates per 10,000 population, by county of residence\*



People vaccinated per 10,000: lighter colors represent counties with lower vaccination rates, while darker colors represent counties with higher vaccination rates.

\*Includes people with vaccination series in progress or fully vaccinated



Unvaccinated

Vaccination Series in Progress

Fully Vaccinated

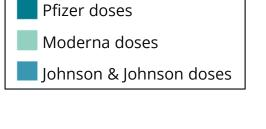
Data Source: Oregon Health Authority, 03/29/2021



## Total vaccine doses administered to Deschutes County residents by date and manufacturer



Doses administered during the most recent three days may not yet be included in the graph above. Interactive graph available from Oregon Health Authority <a href="here.">here.</a>





## Vaccination rates: 65+

82% of residents 65+ have received at least their first dose:

80 or older: 88%

75 - 79: 98%

70 - 74: 84%

65 - 69: 70%





### Everyone in Phase 1A, Groups 1,2,3 and 4 is eligible for the vaccine.

#### **Group 1**

- Hospital staff with patient care responsibilities
- Urgent care
- Skilled nursing and memory care facility healthcare personnel (HCP) and residents
- · Tribal health programs
- Emergency medical services (EMS) providers and other first responders
- All health care interpreters and traditional health workers in any setting within Phase 1a

#### **Group 2**

- Other long-term care facilities, including all paid and unpaid HCP, all staff and contractors, including residents who meet the age requirements of:
  - » Residential care facilities
  - » Adult foster care
  - » Group homes for people with intellectual and developmental disabilities
  - Other similar congregate care sites
- Hospice programs
- · Mobile crisis care and related services

- Individuals working in a correctional setting
- Adults and youth in custody 16 years and older

#### **Group 3**

- HCPs in outpatient settings serving specific high-risk groups
- · Day treatment services
- Non-emergency medical transport (NEMT)
- Paid or unpaid caregivers (including parents or foster parents) of medically fragile children or adults who live at home
- Adults and age-eligible children who have a medical condition or disability who receive services in their homes

#### **Group 4**

- · All other outpatient HCPs
- Other HCP who provide direct service to people with I/DD and other high-risk populations.
- Other public health settings, such as HCP serving WIC, or CBO's with direct or indirect exposures

People eligible:

400,000 approximately

#### Phase 1B Started on January 25, 2021

#### Groups 1-5

- Childcare providers, early learning and K–12 educators and staff
- · People 65 and older

#### **Group 6**

#### Eligible no later than March 29, 2021

- Adults 45–64 with one or more underlying health conditions with increased risk\*
- Migrant and seasonal farm workers
- · Seafood and agricultural workers
- · Food processing workers
- People living in low-income senior housing, senior congregate and independent living
- Individuals experiencing houselessness (sheltered and unsheltered)
- People currently displaced by wildfires
- Wildland firefighters
- Pregnant people 16 and older

#### **Group 7**

#### Eligible no later than April 19, 2021

- Frontline workers as defined by CDC\*\*
- Multigenerational household members
- Adults 16–44 with one or more underlying health conditions with increased risk\*

#### Phase 2

#### Eligible no later than May 1, 2021

· All people who are 16 and older

Educators:

152,000 approximately

People over 65:

765,000 approximately



## Underlying health conditions

- Cancer
- Chronic health condition (such as chronic kidney disease; chronic lung diseases including asthma, interstitial lung disease, cystic fibrosis, chronic obstructive pulmonary disease, and pulmonary hypertension; liver disease; sickle cell disease or thalassemia; or an immunocompromised state from an organ transplant)
- Heart condition (such as hypertension, heart failure, coronary artery disease, or cardiomyopathies)
- HIV infection or AIDS
- Overweight with a body mass index (BMI) greater than or equal to 30
- Dementia or other neurological condition
- Diabetes
- Down syndrome



## NEW: PRE-REGISTER FOR THE C(0) V I D = 19 MACCCINE



centraloregoncovidvaccine.com

pre-register for the COVID-19 vaccine at www.centraloregoncovidvaccine.com

wait until you are eligible to receive a vaccine (per Oregon Health Authority guidance)

when you're eligible & there's a dose for you, you will receive a link to schedule

schedule your vaccine appointment within 48 hours - we'll see you there!

# When you're eligible & there's a dose for you

Phish Alert V2



Phish Alert



You're now able to schedule a COVID-19 vaccine appointment for Coffee! The vaccination clinic is held at the Deschutes County Fair & Expo Center in Redmond and is managed in a partnership by St. Charles Health System and Deschutes County Health Services.

Please click on the schedule button below to begin.





