#### Creating America's healthiest community, together.



# COVID-19 Update

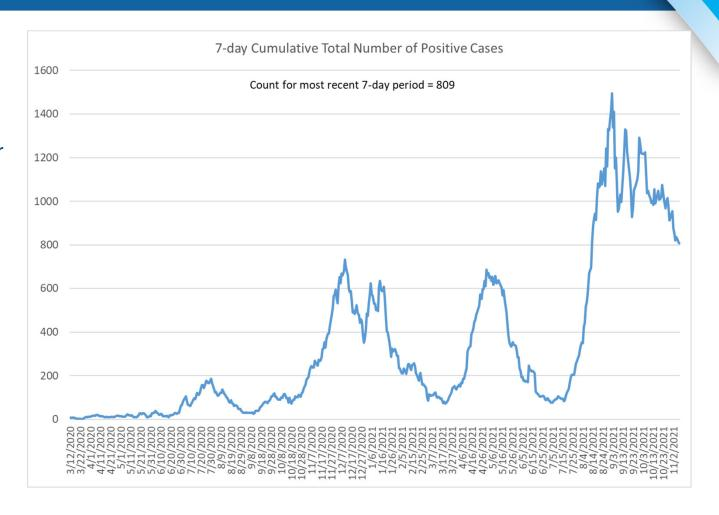
November 10, 2021

Michael Johnson, Ph.D.

Senior Data Scientist, St. Charles Health System

### Positive Cases in Central Oregon

 We need the count to be around 200 before we can hope to have a sustained, manageable number of hospitalized cases.

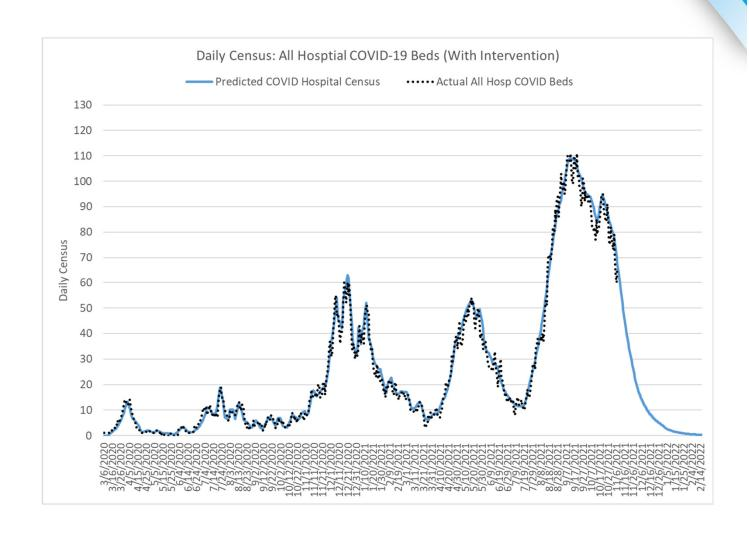




Note: Data through November 8, 2021

## Predicted COVID Hospital Census

- These are predictions for "patient throughput" not midnight census.
- It's a race between the dropping census numbers and the quickly approaching holiday season.

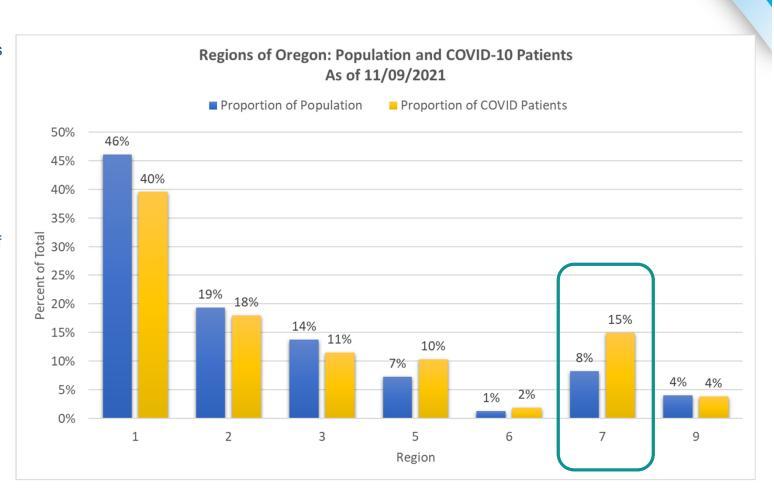




Note: Data through November 8, 2021

### Hospitalizations Across the Regions of Oregon State

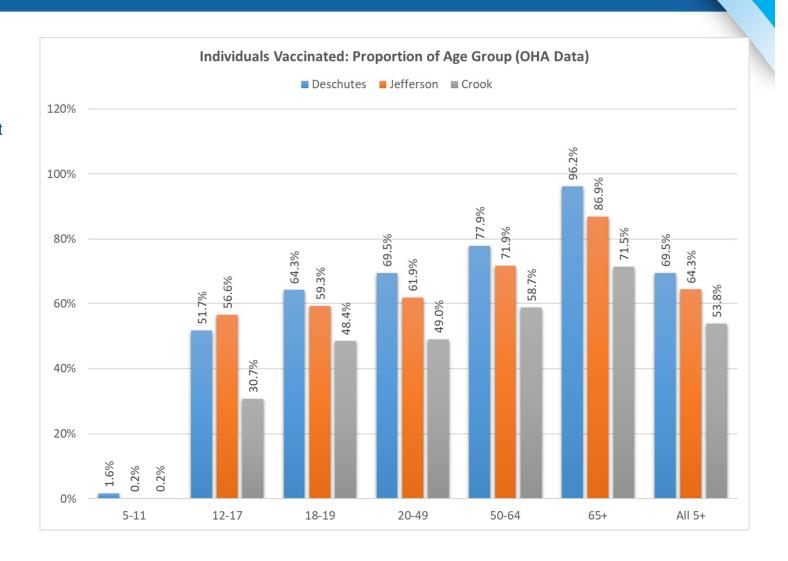
- Deschutes County is in Region 7 with Crook, Jefferson, Grant, Harney, Klamath, Lake and Wheeler Counties.
- Region 7 comprises 8% of the state population but currently has 15% of the COVID-19 patients.
- Region 7 recently had 20% of the states COVID-19 Patients, but we've improved slightly since then.





#### Vaccination Percentage by County

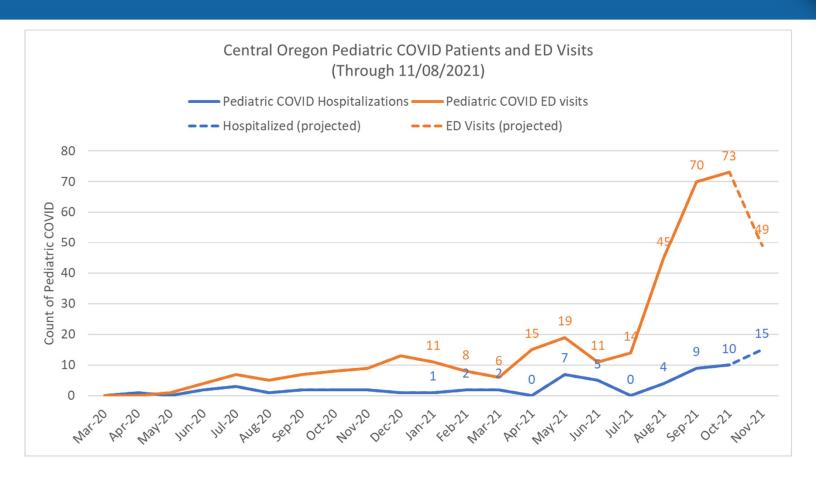
- The vaccination rate for Deschutes county has increased by less than 1% in the past two weeks.
- Combined tricounty percentage of eligible people vaccinated is 67.5%.
- Note: Population size for each county adjusted with 3.5% growth from 2020 census figures.





Note: Data through November 8, 2021

#### Pediatric COVID-19 Cases: Area of Concern

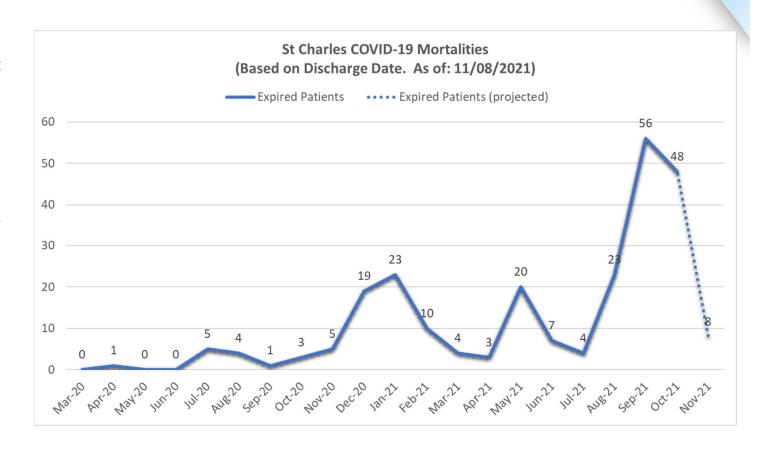


- So far in November:
  - > 13 COVID-19 pediatric visits (8 Deschutes County)
  - > 4 COVID-19 pediatric hospitalizations (1 Deschutes County)



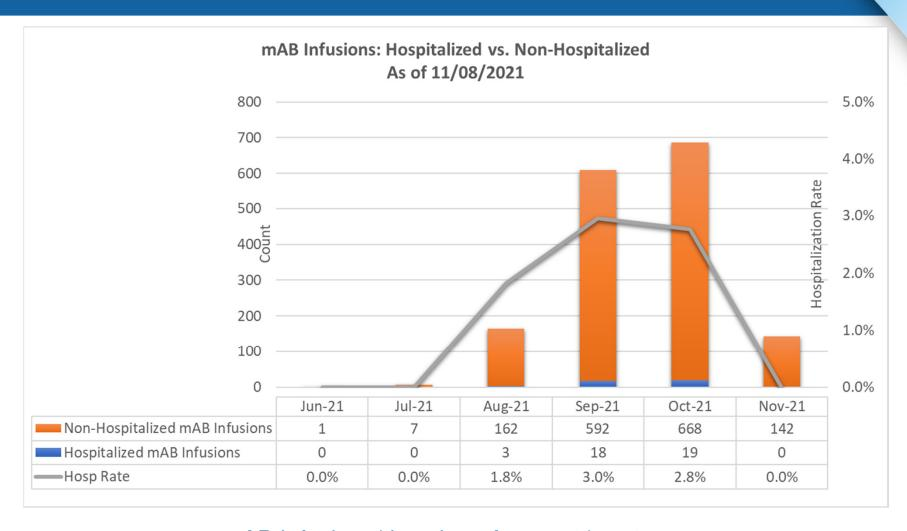
#### COVID Deaths at St. Charles by Month

- These are only COVID-19 deaths that occur at St. Charles and does not include those who died in other facilities throughout central Oregon.
- 238 COVID-19 deaths in total.
- County breakdown for total COVID deaths:
  - Deschutes (109)
  - Jefferson (50)
  - Crook (34)
  - Other (45)





#### Monoclonal Antibody Infusions



- 20 mAB infusions/day since August 1/2021
- 1,612 total mAB infusions w/ overall hospitalization rate of 2.5%



# **Questions and Comments**

Michael Johnson, Ph.D.

Senior Data Scientist, St. Charles Health System

mjjohnson@scmc.org

