Deschutes County Health Services

COVID-19 Public Health Update

Nahad Sadr-Azodi Director of Public Health

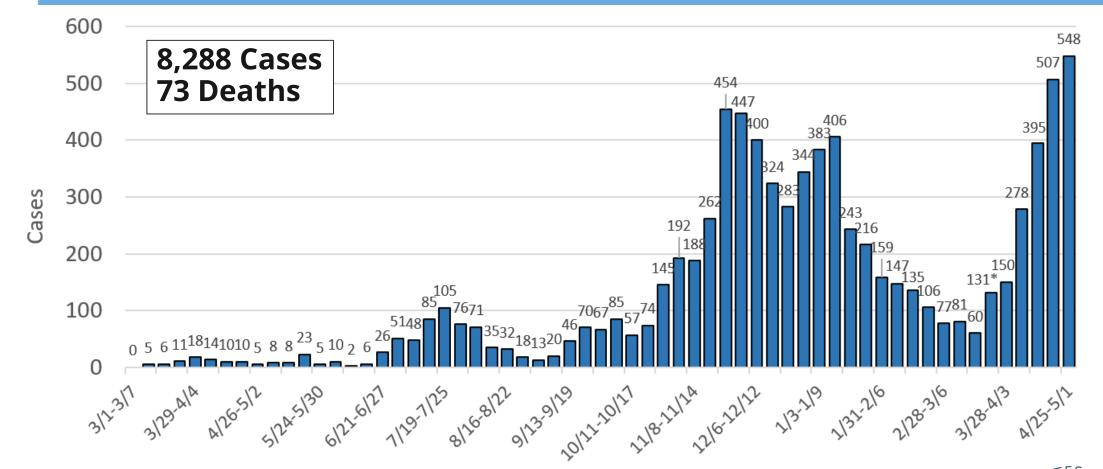
Molly Wells Darling Incident Commander Sarah Hutson Management Analyst (Behavior Change Communications)

George Conway, MD Health Services Director



BoCC meeting | May 5, 2021

COVID-19 Cases by Week



Data for this week is not yet shown. Data are shown based on the <u>date a case first became identified as a case</u>.

Data is subject to change

SCHUTES COLLAR

Data as of 5/3/2021

COVID-19 Cases Rising

Similar to what we've seen:

Not wearing a mask – Social gatherings – Afterschool activities – Travel

We can prevent this:

- ✓ Wear a mask
- ✓ Socialize outdoors
- ✓ Keep some distance

Vaccinate & Test

free COVID-19 test downtown bend thurs., may 6 9 a.m. to 2 p.m.

www.deschutes.org/covidtesting

COVID-19 vs. Allergies

	COVID-19	Allergies
Fever or chills	Ø	8
Cough	Ø	Ø
Body aches	Ø	8
Headaches	Ø	Ø
Tiredness	Ø	Ø
Loss of taste or smell	Ø	8
Shortness of breath	Ø	⊖*
Sore throat	θ	Ø
Sneezing	8	Ø
Itchy or watery eyes	8	Ø
Runny or stuffy nose	e	Ø

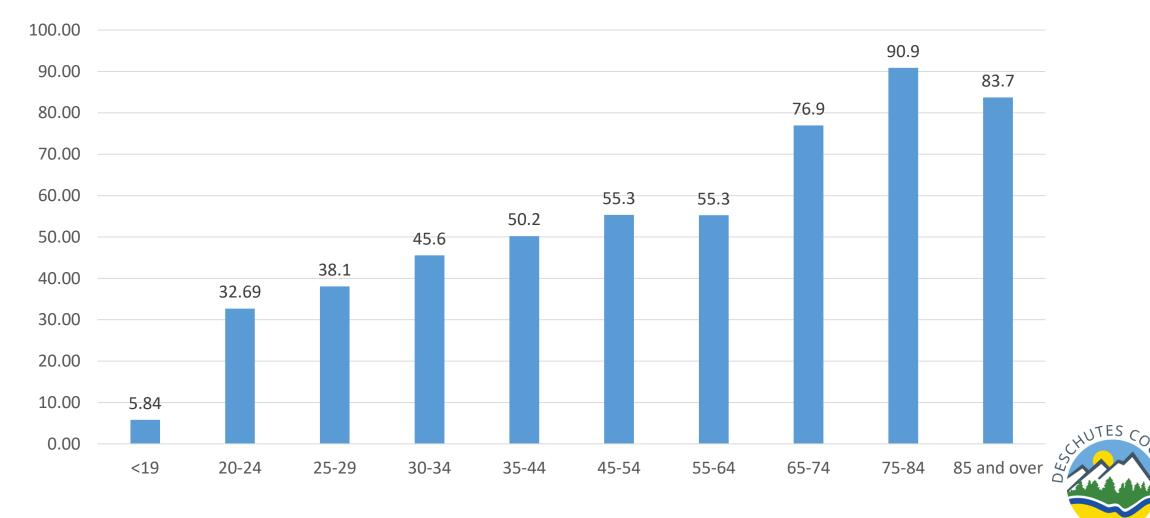
*Seasonal allergies do not usually cause shortness of breath, unless a person has a respiratory condition such as asthma that can be triggered by pollen.





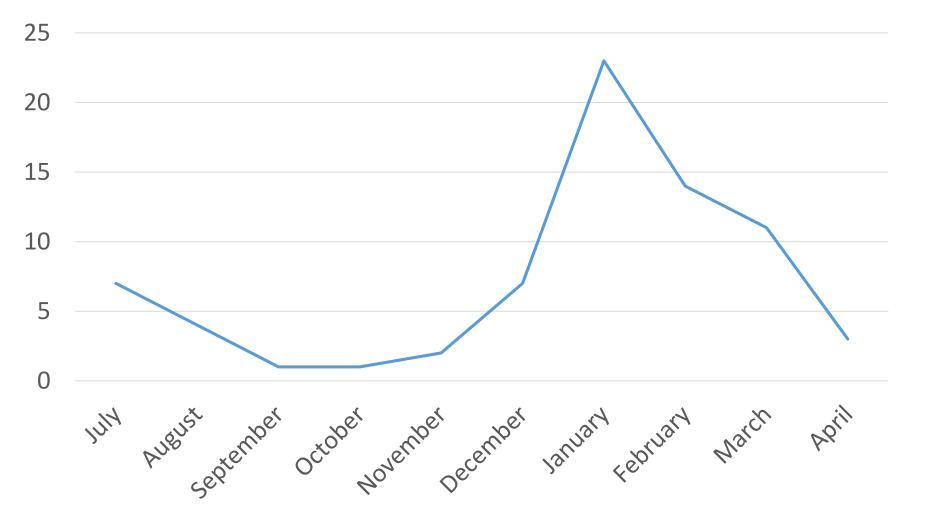
C\$323053-A 03/11/2021

COVID-19 Vaccinations by Age Group



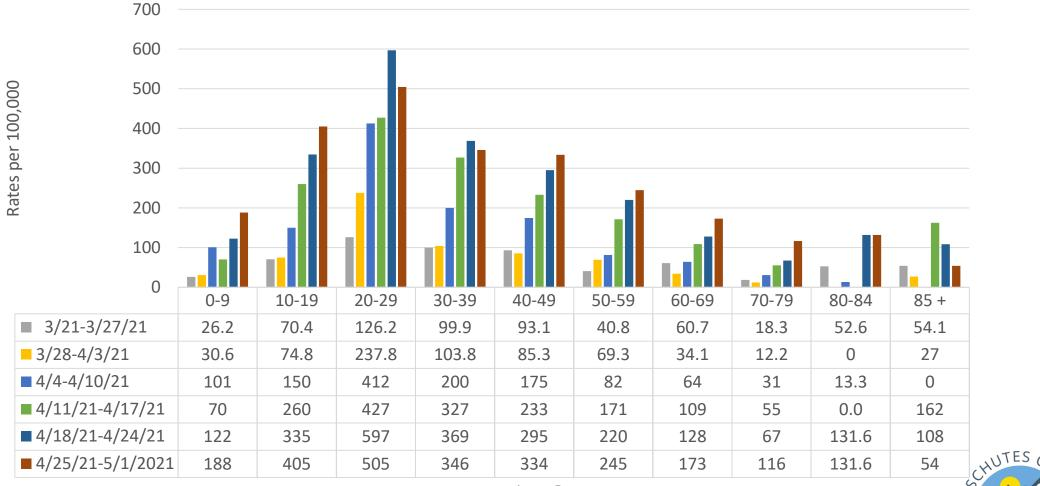
Data as of 4/25/2021

COVID-19 deaths by month





COVID-19 Case Rate by Age Group



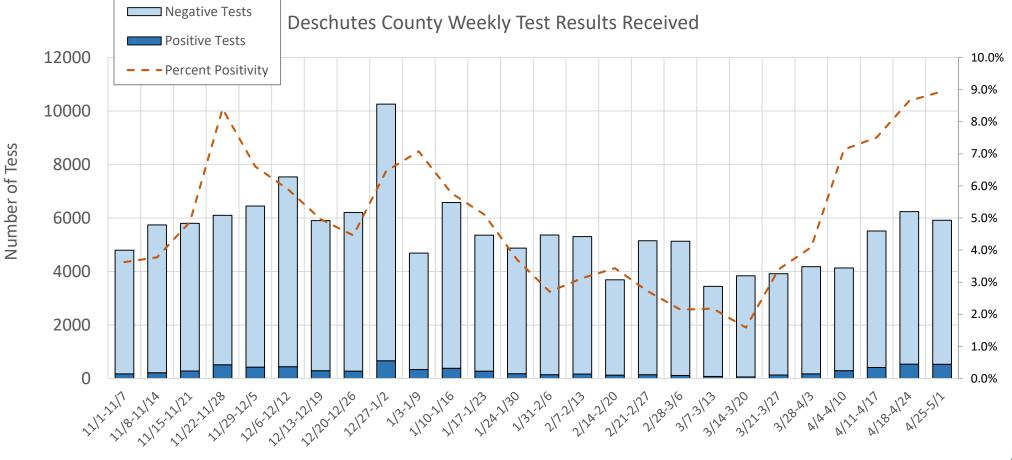
Age Group

Moving down to high risk level

Effective Friday, May 7, Deschutes County will move from Extreme Risk Level to the High Risk Level. This means:

- Restaurants may have indoor dining at 25% occupancy (max 50) and up to 120 people outdoors
- Indoor fitness, recreation and entertainment may have 25% occupancy (max 50)
- Retail stores may have 50% occupancy
- Outdoor fitness, recreation and entertainment may have 15% occupancy

COVID-19 Test Results by Week





Week ending 5/1/2021

don't delay test today

if you're around someone who tests positive, get your test 6 to 9 days later

www.deschutes.org/covidtesting

COVID-19 Daily Hospitalization Counts



Data Provided by St. Charles Health System



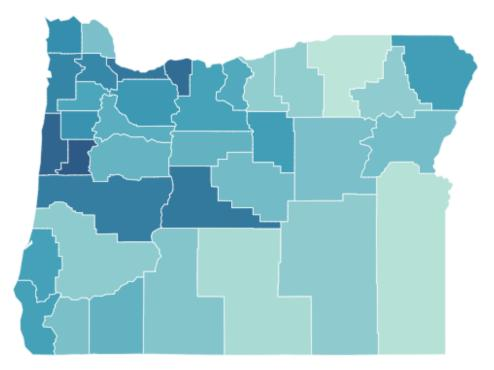
Week ending 5/1/21

getting your vaccine has never been easier. stop by during walk-ups or choose a convenient appointment time.

www.centraloregoncovidvaccine.com

COVID-19 Vaccinations in Deschutes County

Vaccination Rates per 10,000 population, by county of residence*



People vaccinated per 10,000: lighter colors represent counties with lower vaccination rates, while darker colors represent counties with higher vaccination rates.

*Includes people with vaccination series in progress or fully vaccinated

Data as of 5/3/2021

People with vaccination series in progress	23,381
People fully vaccinated	70,076
Total people vaccinated*	93,457
Total people vaccinated per 10,000 population*	4,842



When am I fully vaccinated?

You're fully vaccinated **2 weeks after** your last shot. Until then, remain extra cautious – mask, distance, outdoors!

Less than 1% of our positive cases have occurred in people who are <u>fully vaccinated</u>.

 ✓ When you're fully vaccinated you don't need to quarantine (14 days) after an exposure.



Get Vaccinated

Get back to doing the things you love,

Dine out with friends

Have a birthday party



With the people you love!





What will you do once fully vaccinated?

"I am going to go to Costa Rica and kayak. On the return flight I will stop and see my Mom in Mexico. I want to experience life and family again."

"I'm a senior in high school. Last year we had to cancel prom. I want to experience a high school prom or graduation. I gave it my all and want to be able to celebrate our accomplishments with my friends."

"See my 91 year old grandma. She is very frail and doesn't have much time left. I want to hear her stories, smell her cooking, and surround myself with her home with her history."



Moving to a distributive model

Long-term sustainable COVID-19 vaccine availability

Vaccines available through

Pharmacies, Select Doctors offices, Pop up clinics

Vaccines are free, Insurance not required, Identification not required



Second Dose Walk-in Clinics



Bring your vaccine card OR First dose at fairgrounds

Pfizer: 21 days or more from 1st dose

Moderna: 28 days or more from 1st dose



Walk-in Clinic Hours

Wednesday	9:00 – 12:00 12:30 – 4:00	1 st dose 2 nd dose	Pfizer
Friday	1:00 – 4:00	1 st & 2 ND dose	Pfizer
Saturday	9:00 – 12:00	2 nd dose	Moderna



Schedule your vaccine appointment

Mass Vaccine Clinic – Walk-ups and appointments available now! www.centraloregoncovidvaccine.com

Pharmacies www.vaccinefinder.org Fred Meyer – Bend & Redmond

Mosaic Medical Patients www.mosaicmedical.org

La Pine Community Health Center Patients www.lapinehealth.org





Help with questions




Frequently Asked Questions www.deschutes.org/covid19vaccine

Email assistance

healthservices@deschutes.org

COVID-19 Vaccine Hotline 541-699-5109



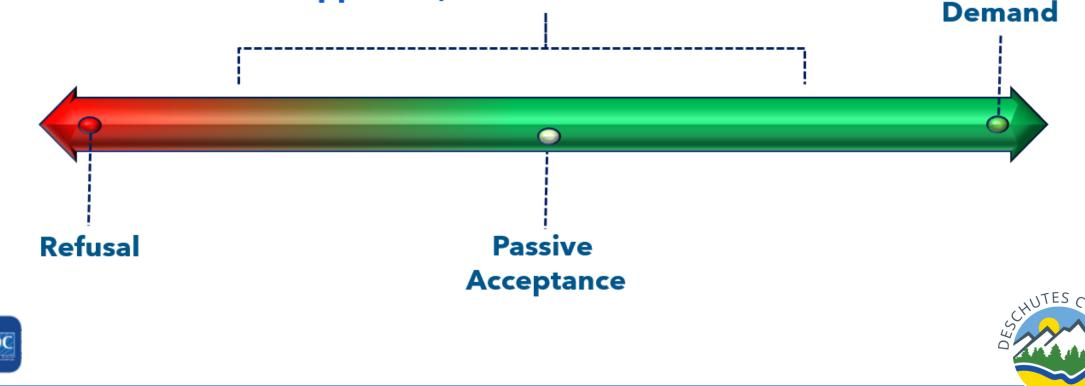




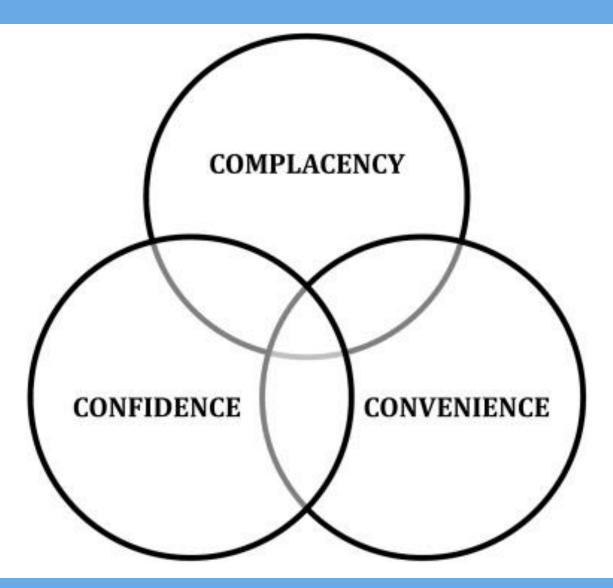
The Continuum of Vaccine Hesitancy



May have questions, take "wait and see" approach, want more information



Determinants of Vaccine Hesitancy






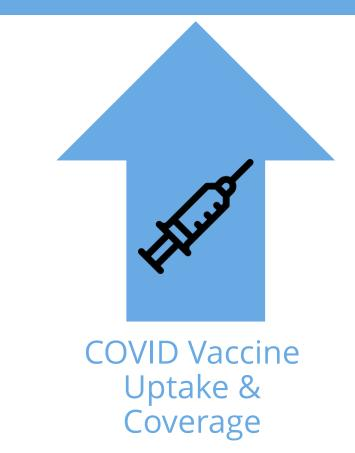
Central Oregon Vaccine Confidence Coalition



Innovative, evidence-based and equityinformed strategies and interventions



Confidence Complacency Convenience





What's We've Learned

Likelihood to get vaccinated has increased as more people have seen their friends and family members get vaccinated Very Likely Somewhat Likely Somewhat Unlikely Very Unlikely Not Sure **March 2021** 11% 5% 31% 49% December 2020 30% 8% 41% 14% 6% 0% 20% 40% 60% 80% 100%



Messages about trust, family, and freedom most impactful Health care providers most trusted messengers





What We Know About Vaccination Access



Comfortable getting 94% vaccinated in a healthcare setting



Scheduling an appointment online somewhat of a barrier

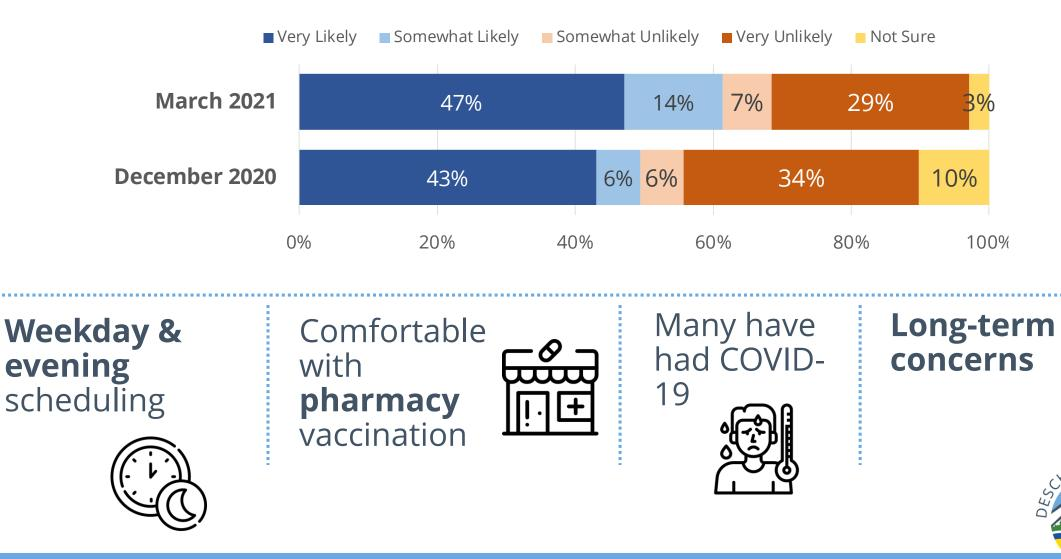
Weekday & daytime appointments preferred





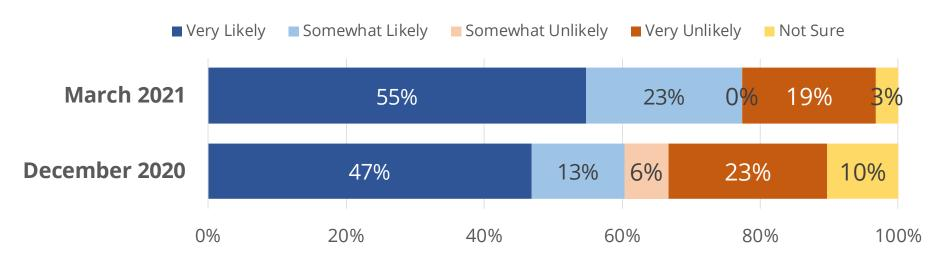
What We Know About Young Adults

Three in five 18-29 year olds are likely to get vaccinated



ដ្ឋ

What We Know About Hispanic/Latino(x) Adults



Three in four Latino(x) respondents likely to get vaccinated

48%


More likely to get vaccinated than 3 months prior Preference for mRNA vaccines Weekdays & afternoons preferred



Actions to Address Vaccine Confidence









Actions to Address Vaccine Confidence

